RACE AND SOCIAL EQUITY IN SEATTLE'S COMPREHENSIVE PLAN





City of Seattle Department of Planning and Development



Equitable Development Initiative

Together we can leverage our collective resources to create communities of opportunity for everyone, regardless of race or means

- **COMPREHENSIVE PLAN** updated with race and social equity framework
- **STRATEGIC IMPLEMENTATION** to prevent displacement by providing economic opportunity
- **COMMUNITY BUILDING** creating the place and structure to support equitable participation and decision making





Comprehensive Plan Race and Social Equity Resolution

- Race and Social Equity as a Core Value
- Equity goals and policies
- Equity analysis of growth scenarios
- Equity measures
- Inclusive public stewardship



Equity Analysis of Growth Alternatives How can we grow while making sure everyone has what they need to succeed and thrive?

- Are different distributions of growth more or less likely to have an impact on displacement of marginalized people and/or affect their access to opportunity?
- What mitigation strategies and investments are necessary to address the impacts of growth and maximize opportunities for equitable development?

Displacement Risk Index Vulnerability

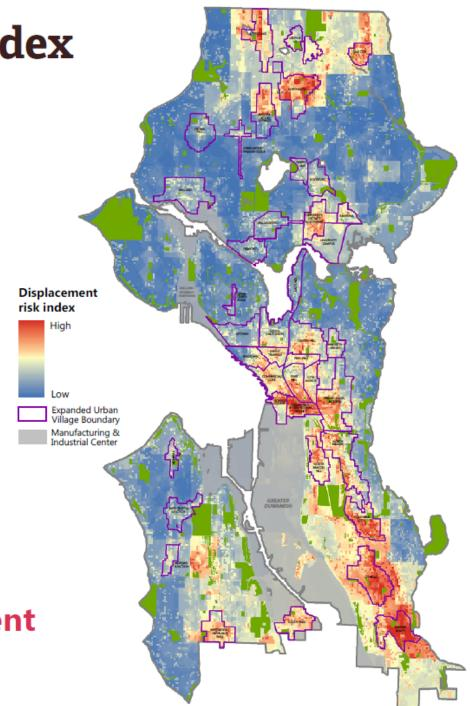
Nonwhite population Low English-speaking ability Low educational attainment Rental tenancy Housing cost burden Income below 200% of poverty

Amenities

- Proximity to frequent bus service
- Proximity to current or future Link light rail and streetcar
- Proximity to regional job center
- Proximity to already-gentrified or affluent neighborhood
- Proximity to core businesses (grocery, pharmacy, restaurant/cafe)
- Proximity to civic infrastructure (school, community center, park, library)

Development capacity and rent

- Residential parcels with high development potential
- **Below-average median rent**



Access to Opportunity Index

Education

High-performing elementary / middle school (reading and math) Above-average high school graduation rate

Transit time to university / college Proximity to library

Economic opportunity

Number of jobs within two-mile radius Change in median home value 2000-2013

Transit access

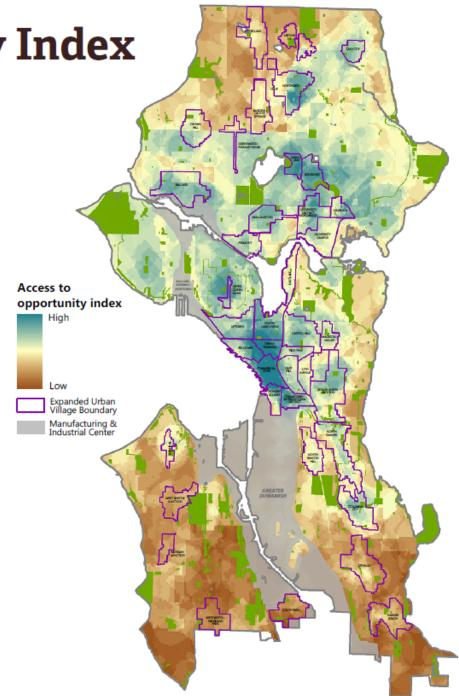
Proximity to frequent bus service Proximity to current/future light rail/streetcar

Civic infrastructure

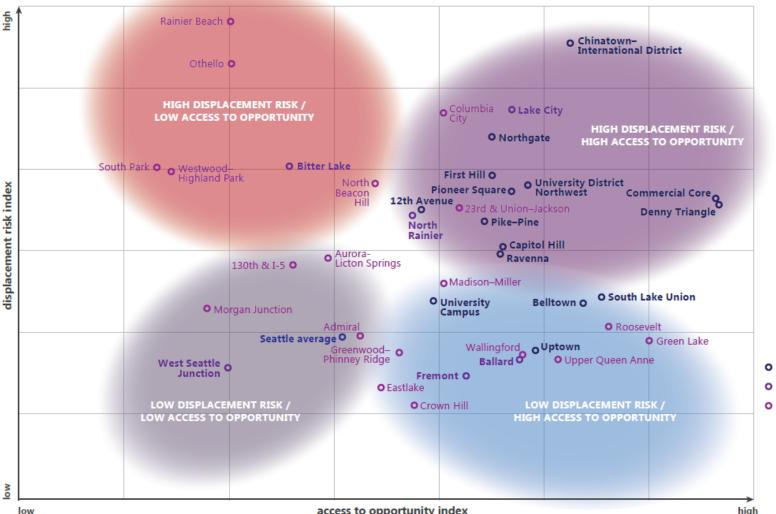
Proximity to community center Proximity to park

Health

Proximity to public health facility Proximity to store with fresh produce



Equitable Development Typology



O Urban Center

O Hub Urban Village

O Residential Urban Village

Equitable Development Framework: Strong People, Strong Communities

Strategies to achieve community stability and resilience in the face of displacement, and great neighborhoods with access by all:



Advance economic mobility and opportunity



Promote transportation and connectivity



Prevent residential, commercial and cultural displacement



Build on local cultural assets



Develop healthy and safe neighborhoods



Equitable access to all neighborhoods

Findings Across Alternatives

- 1. Access to opportunity for marginalized populations is unevenly distributed now and will continue to be limited under any alternative.
- 2. Displacement risk is high now and will continue to be an issue under any alternative.
- 3. The alternatives differ in the level of growth projected in areas where displacement risk is high.
- 4. All alternatives present tradeoffs with the equitable development approach.
- 5. Different alternatives will require different levels of mitigation and public investment to address the important equity issues of displacement and opportunity.