ALL ABOARD SEATTLE TRANSPORTATION BENEFIT DISTRICT YEAR 2 PERFORMANCE REPORT JUNE 2016 – JUNE 2017

Sustainability & Transportation Committee Andrew Glass Hastings & Rachel VerBoort January 19, 2018



Our mission, vision, and core values

Mission: deliver a high-quality transportation system for Seattle

Vision: connected people, places, and products

Committed to **5 core values** to create a city that is:

- Safe
- Interconnected
- Affordable
- Vibrant
- Innovative

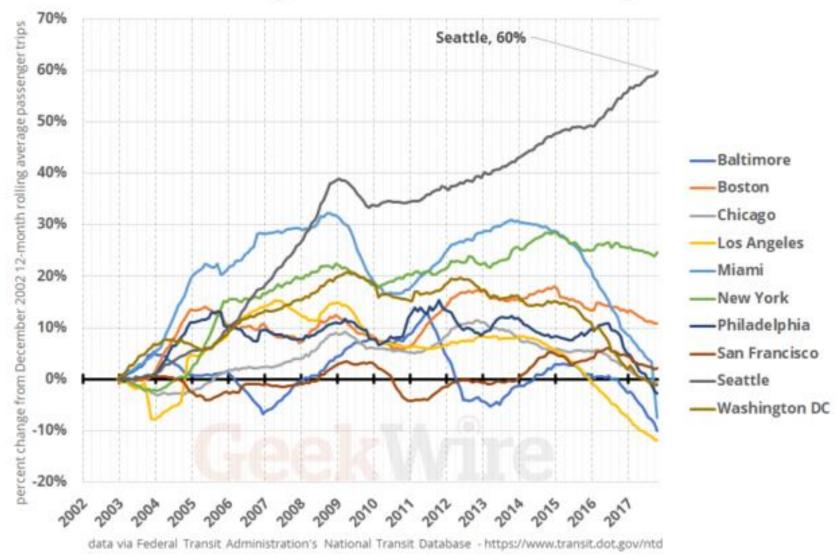
For **all**

Presentation overview

- Seattle Transportation Benefit District Overview
- Transit Service Investments
 Performance
- Transportation Equity

 Youth ORCA
 ORCA LIFT
- Transit Advisory Board

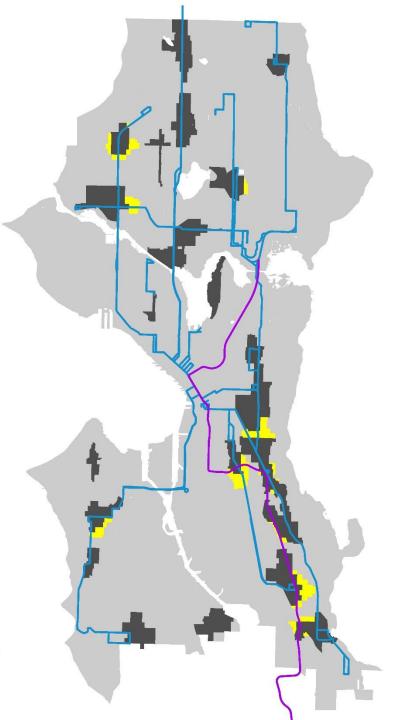
Change in Bus + Rail Ridership



The 10-Minute Network

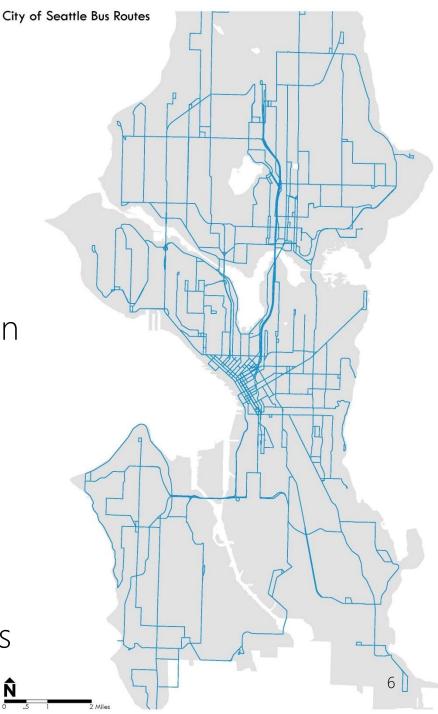
Legend

- Link Light Rail
 - 10-Minute Network
 - Urban Villages
 - **Urban Village Expansion**



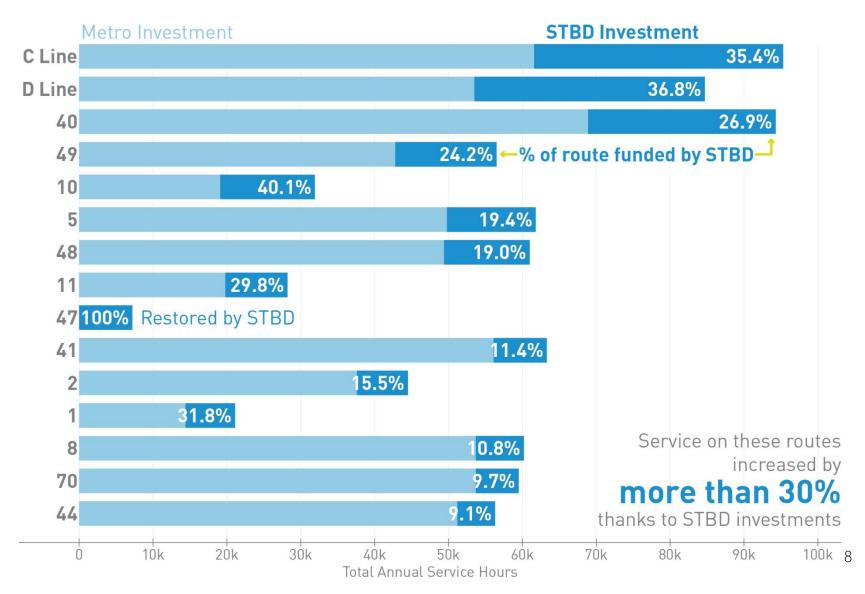
STBD Overview

- Expand bus service across
 Seattle
- Improve equitable access to transit through Transportation Equity Program
- Funded through a 0.1% sales tax increase and additional \$60 annual car tab fee
- Investments guided by Seattle Transit Master Plan and Metro Service Guidelines



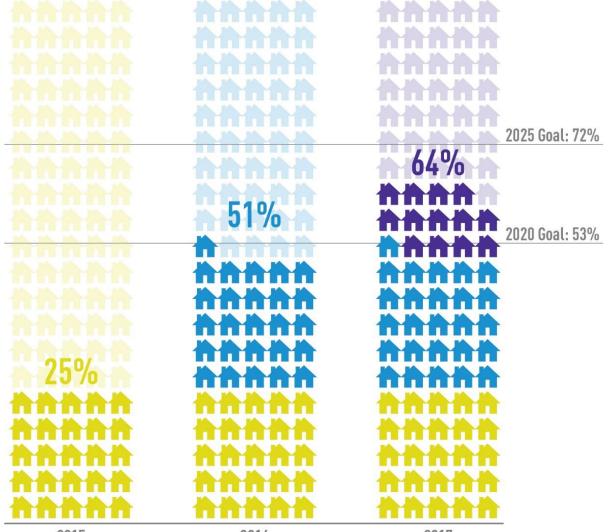
Transit Service Investments

Top 15 Service Investments




More Access to Frequent Transit

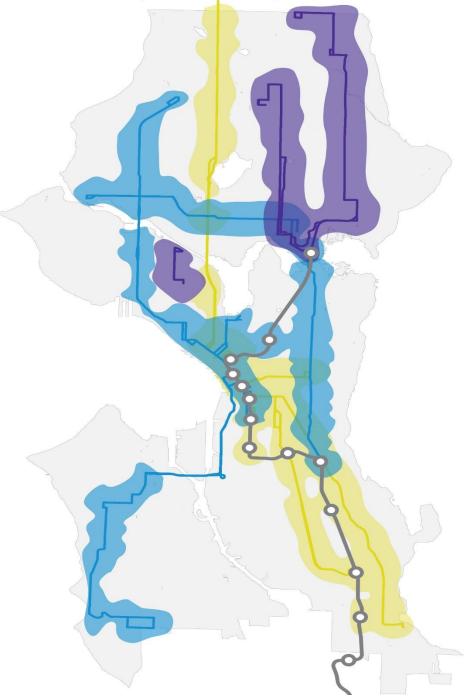
Percent of Households within a 10-minute walk of 10-minute or better Transit Service



Walksheds of Routes Providing 10-minute or Better All-day Service 2015, 2016 & 2017*

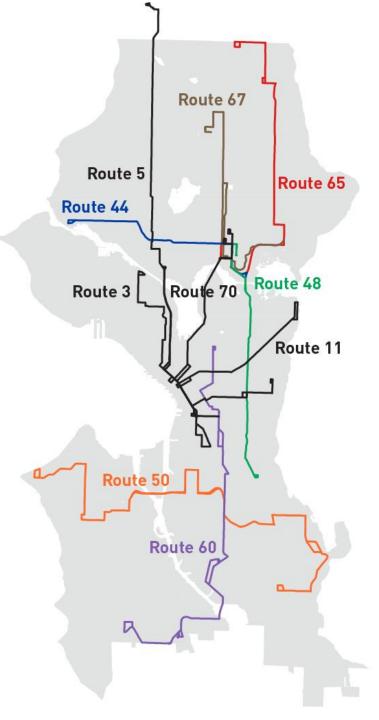
10-minute service expanded throughout Seattle



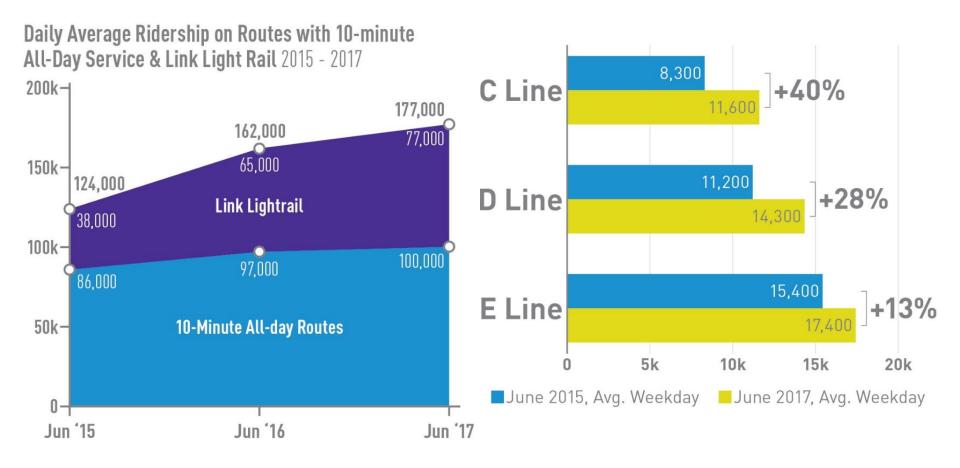


September 2017 Investments Added

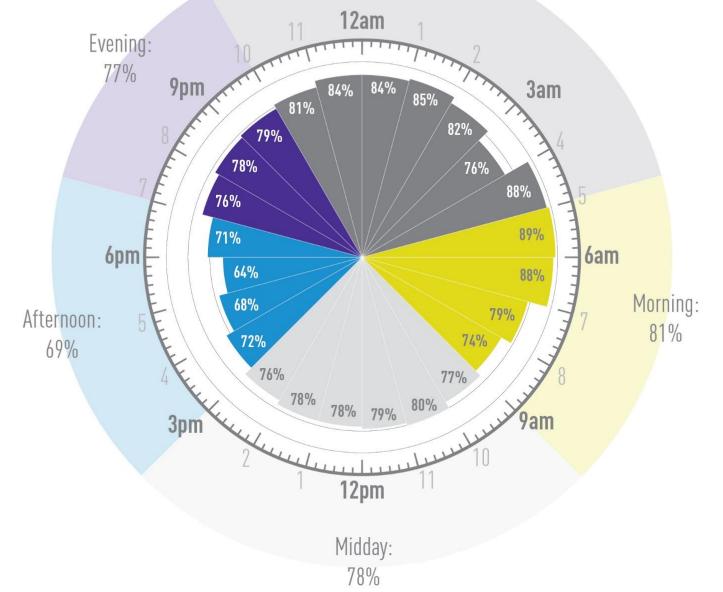
- **30-minute** service on all current & future FTN routes
- **15-minute** service to more Urban Villages
- Address results of Racial Equity Analysis
- Replace existing Night Owl and expand late night service on eight routes throughout



Seattle Ridership Increasing



Service Reliability holding steady



Transportation Equity Program

Established in 2017 to increase safe, accessible, environmentally sustainable, and affordable transportation options.

- Low-income access to transit (ORCA LIFT)
 Ambassadors Program
- Youth ORCA Program
- Car Tab Rebate Program

- Mobility Fairs
- Income eligible car share



ORCA LIFT Ridership

- 12,225 pre-loaded cards purchased through STBD
- 68% distributed; 57% of those have been reloaded
- 886,600 total boardings; 692,754 on King County Metro services
 - 2016 to present

ORCA LIFT Distribution

City of Seattle 2016 2017 King County, non-Seattle 11% to 19% 2016 2017 of eligible residents 4% to 7% 18,000 (2016) to 29,000 (2017) of eligible residents 14,000 (2016) to 20,000 (2017)

Youth ORCA Program

June 2016 – June 2017

(12 months)

2,680 Cards

Distributed to low-income high school and middle school students



2,974 Cards

July 2017 – Jan 2018

(6 months)

440,000 Trips

Taken by students with City of Seattle Youth ORCA cards

\$648,000 Saved

In bus fare by participants of the Youth ORCA program



247,000 Trips



\$330,000 Saved

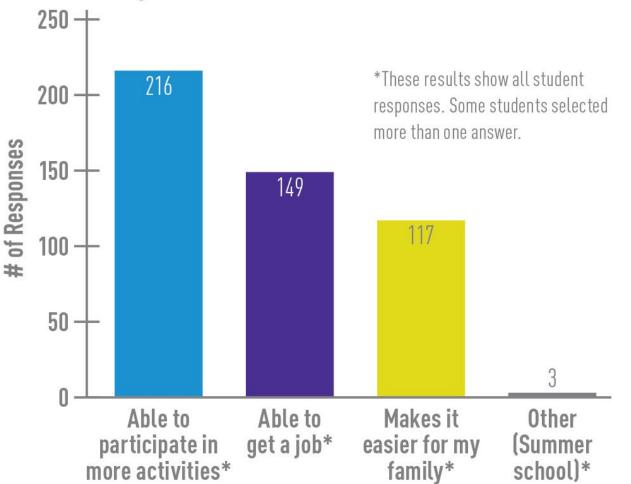
Youth ORCA Summer 2016 Survey Results

Survey Results - What is the most significant benefit of having an ORCA card?



Youth ORCA Summer 2016 Survey Results

Survey Results - What do you think will be the most significant benefit of having an ORCA card over the summer?



Transit Advisory Board



Rachel.VerBoort@seattle.gov | (206) 684-5019 www.seattle.gov/transit

www.seattle.gov/transportation



