

Gender Equity, Safe Communities, New Americans & Education Committee

Micro-Community Policing Plan Update July 11th, 2018

MCPP and the Seattle Public Safety Survey

- POLICE-COMMUNITY ENGAGEMENT AT THE MICRO-COMMUNITY LEVEL to engage with the community to develop priorities, and strategies.
- MCPP RESEARCH ANALYSTS in all five of the Seattle Police precincts.
- SEATTLE PUBLIC SAFETY SURVEY administered annually to measure public safety concerns at the micro-community level.
- COMMUNITY FOCUS GROUPS held in all micro-communities.
- DATA COLLECTION SYSTEM establishing a framework that triangulates data on citizen perceptions, police /activity logs, and crime.
- Development of a <u>PUBLIC-FACING SPD MCPP WEBSITE</u> to offer public access to information on the MCPP




What the MCPP and the Seattle Public Safety Survey do for Seattle

- Recognition that crime = crime
 + community perception of crime
- Micro-community level data to guide police response based on both crime and community perception of crime.
- A way to measure city, precinct, and micro-community quality of life to holistically and collaboratively and dynamically address public safety issues over time.



SEATTLEU





Seattle Public Safety Survey



PUBLICSAFETYSURVEY.ORG

附沿社 1006 化307计 45计 西雅图公共安全调查

Seattle Public Safety Survey

Dear Community Members, please visit <u>publicately survey org</u> to take part in the 2015 seattle Public Safety Survey. The purpose of the survey is to solicit feedback from those who live and/or work in Seattle to increase public safety and security in your neighborhood. Through the survey results we will provide detailed reports on the safety concerns of each neighborhood to our partner, the Seattle Police Department, who will use that information to after their community policing plans in your neighborhood to address the concerns of your community. The survey is accessible from October 15th through November 30th and is available in Antharic, Chines; English, Korean, Somali, Spanish and Vietnamese. Please tell your friends, family, co-workers and community members about the Seattle Public Safety Survey and feel free to post the survey link on your social media. Public safety and security are community concerns. Please make sure your voice is heard by completing the public safety are community concerns. Please make sure your voice is heard by Completing the public safety survey and feel free to post the survey link on your voice is heard by Completing the public safety survey and feel free to post the survey link on your voice is heard by Completing the public safety survey and feel free to post the survey link on your voice is heard by Completing the public safety survey and feel free to post the survey link on your voice is heard by Completing the public safety survey and feel free to post the your voice is heard by Completing the public safety and the safety and safety and the safety and the safety and the safety and the safet

시애틀 공공 안전 설문조사 Xogururinta Ammaanka Dadweynaha Seattle **Encuesta sobre la seguridad pública en Seattle** Khảo sát vè An toàn Công cọng Seattle







SEATTLEU



PUBLICSAFETYSURVEY.ORG

的产品 POO PRUTH 单行 西雅图公共安全调查

Seattle Public Safety Survey **Take the Seattle Public Safety Survey**

October 15-November 30, 2016

시애틀 공공 안전 설문조사 Xogururinta Ammaanka Dadweynaha Seattle **Encuesta sobre la seguridad pública en Seattle** Khảo sát vè An toàn Công cọng Seattle

PUBLICSAFETYSURVEY.OR

• East (n=1,440)

• North (*n*=3,609)

East (*n*=1,006) North (*n*=2,947) South (*n*=1,171)

Southwest (*n*=1,084) West (*n*=1,077)

- South (n=820)
- Southwest (*n*=1433)
- West (n=1,222)
- 2017: 6454 completed responses and 2999 narrative comments

Administered October 15-November 30 2015, 2016, 2017

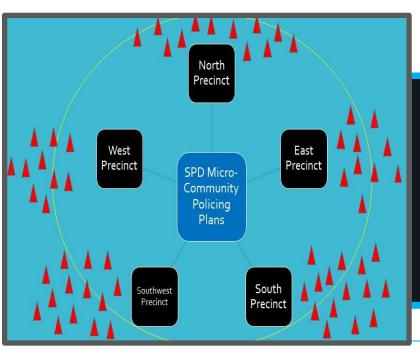
Languages: Amharic, Arabic, Chinese, English, Korean, Oromo Somali, Spanish, Tagalog, Tigrinya, and Vietnamese

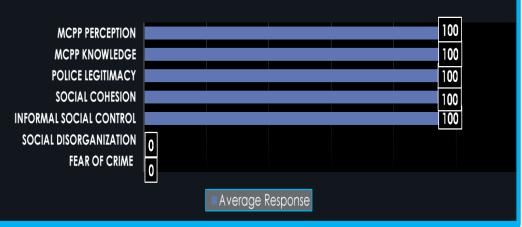
2015: 7286 completed responses and 3753 narrative comments

2016: 8524 completed responses and 3471 narrative comments

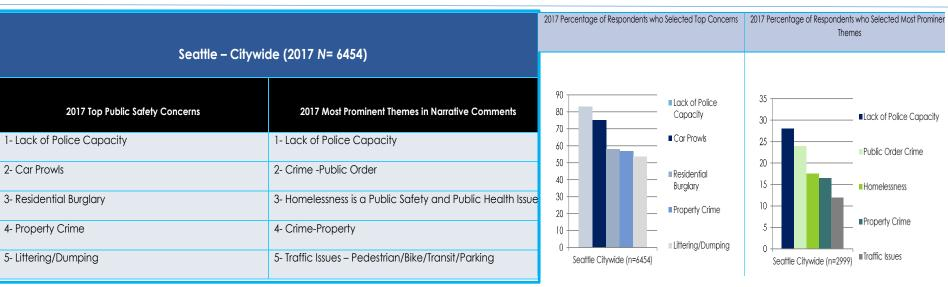
- East (*n*=1174)
- North (*n*=2803)
- South (*n*=606)
- Southwest (n=766)
- West (n=1105)

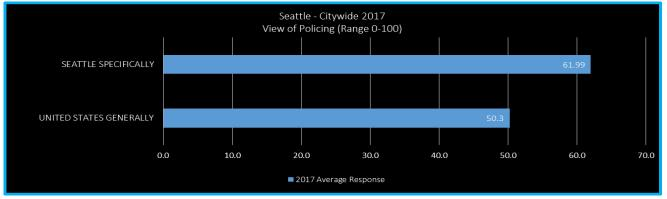
The "Ideal" Micro-Community



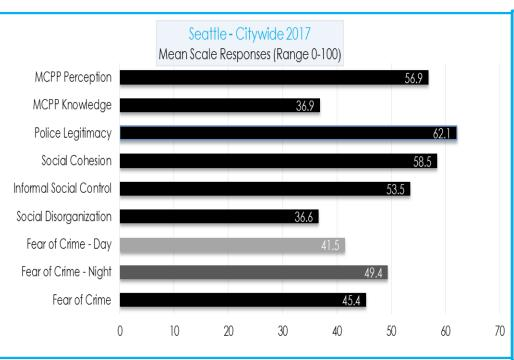


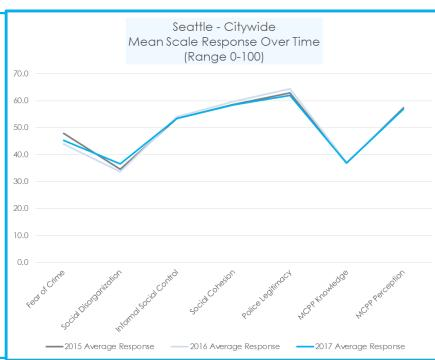
Seattle Public Safety Survey Results 2017- Citywide Concerns





Seattle Public Safety Survey Results 2017- Citywide Scale Ratings

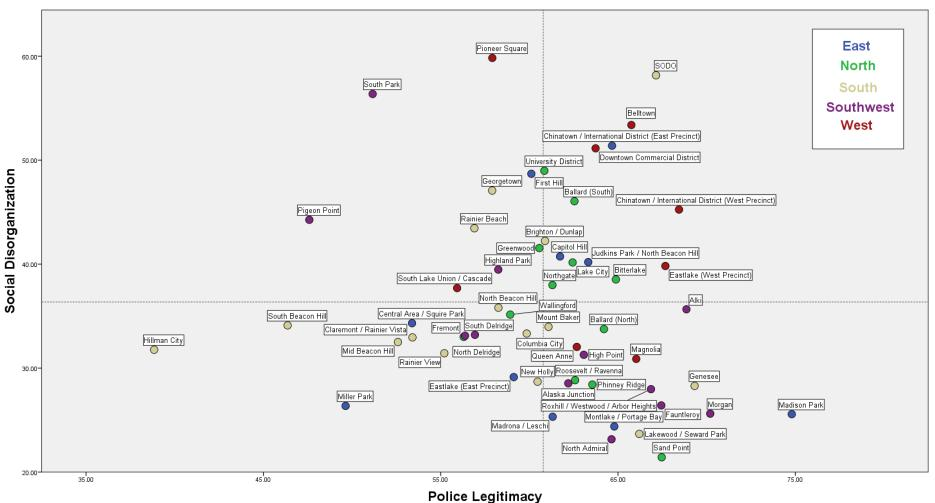


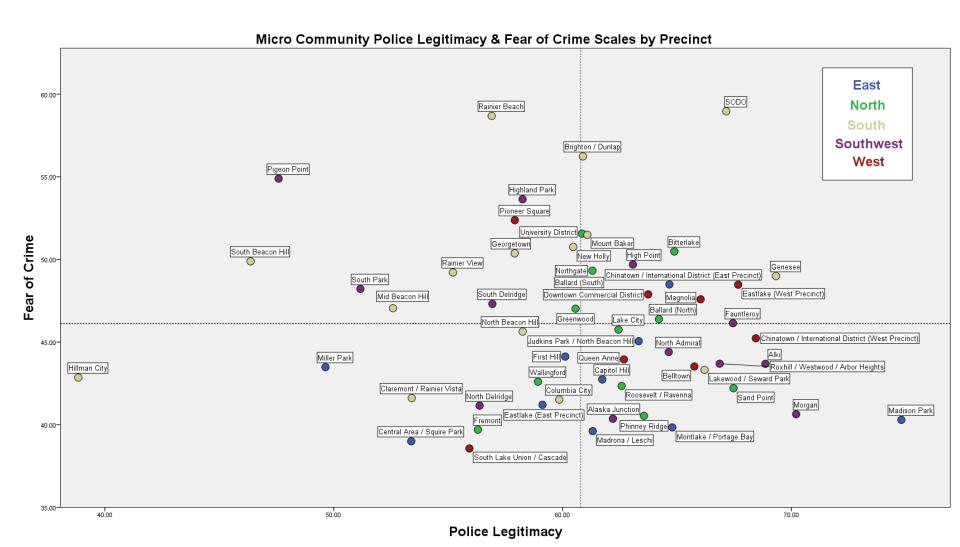


Seattle Public Safety Survey Results 2017- Precinct Concerns

Seattle – Citywide (2017 N= 6454)		Seattle – East Precinct (2017 N=1174)		
2017 Top Public Safety Concerns	2017 Most Prominent Themes in Narrative Comments	2017 Top Public Safety Concerns	2017 Most Prominent Themes in Narrative Comments	
1-Lack of Police Capacity	1-Lack of Police Capacity	1- Lack of Police Capacity	1- Crime-Public Order	
2- Car Prowls	2- Crime -Public Order	2- Car Prowls	2- Lack of Police Capacity	
3- Residential Burglary	3- Homelessness is a Public Safety and Public Health Issue	3- Parking Issues	3- Homelessness is a Public Safety and Public Health	
4- Property Crime	4- Crime-Property	4 1 Haring (December 2)	4- Concerns about Selective Enforcement/Racial Bias	
5- Littering/Dumping	5- Traffic Issues – Pedestrian/Bike/Transit/Parking	4- Littering/Dumping		
		5- Residential Burglary	5- More Behavioral Crisis Services Needed	
Seattle – North Precinct (2017 N= 2803)		Seattle –South Precinct (2017 N= 606)		
2017 Top Public Safety Concerns	2017 Most Prominent Themes in Narrative Comments	2017 Top Public Safety Concerns	2017 Most Prominent Themes in Narrative Comments	
1- Lack of Police Capacity	1- Crime- Public Order	1- Lack of Police Capacity	1- Lack of Police Capacity	
2- Car Prowls	2- Lack of Police Capacity	2- Car Prowls	2- Crime – Public Order	
3- Residential Burglary	3- Crime- Property	3- Residential Burglary	3- Traffic Issues – Pedestrian/Bike/Transit/Parking	
4- Property Crime- General	4- Homelessness is a Public Safety and Public Health Issue	4- Littering/Dumping	4- Crime – Violent	
5- Car/RV camping	5- Traffic Issues – Pedestrian/Bike/Transit/Parking	5- Property Crime - General	5- Crime - Property	
Seattle – Southwest Precinct (2017 N= 766)		Seattle – West Precinct (2017 N= 1105)		
2017 Top Public Safety Concerns	2017 Most Prominent Themes in Narrative Comments	2017 Top Public Safety Concerns	2017 Most Prominent Themes in Narrative Comments	
1- Lack of Police Capacity	1- Lack of Police Capacity	1- Lack of Police Capacity	1- Lack of Police Capacity	
2- Car Prowls	2- Public Order	2- Car Prowls	2- Public Order Crime	
3- Unsafe driving/speeding	3- Property Crime	3- Homeless Encampments (Non-Regulated)	3- Homelessness is a Public Safety and Health issue	
4- Residential Burglary	4- Traffic Issues – Pedestrian/Bike/Transit/Parking	4- Property Crime – General	4- Property Crime	
5- Auto Theft	5- Homelessness is a public safety and public health issue	5- Littering/Dumping	5- More Social Services Are Needed in the City	

Micro Community Police Legitimacy & Social Disorganization Scales by Precinct



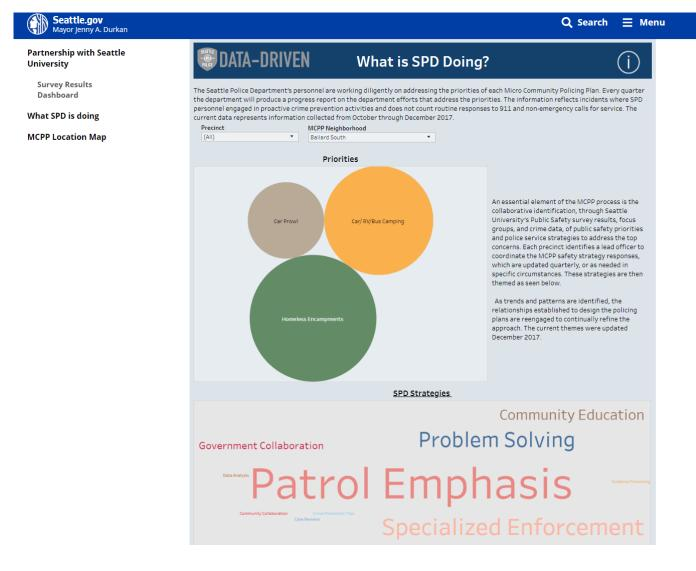


EXAMPLE -- Micro-Communities with high/low Fear of Crime Ratings

Seattle/South – SODO (2017 N=35)		Seattle/West – South Lake Union/Cascade (2017 N= 55)			
2017 Top Public Safety Concerns	2017 Most Prominent Themes in Narrative Comments	2017 Top Public Safety Concerns	2017 Most Prominent Themes in Narrative Comments		
1- Lack of Police Capacity	1- Crime - Public Order	1-Lack of Police Capacity	1- Homelessness is a Public Safety and Public Health Issue		
2- Car Prowls	2- SPD Doing Best They Can w/ Limited Resources	2- Parking Issues	2- Public Order Crime		
3- Homeless Encampments	3- Better City Coordination of Services Needed to Increase Public Safety	3- Car Prowls	3- Traffic Issues – Pedestrian/Bike/Transit/Parking 4- Lack of Police Capacity 5- Concerns about Police Use of Force		
4- Littering/Dumping	4- Homelessness is a Public Safety and Public Health Issue	4- Aggressive Panhandling			
5- Car/RV Dumping	5- More CPTED/Situational/Environmental/Crime Prevention Strategies and Resident Training	5- Lack of Resources for Individuals with Mental Illness			
Seattle/South - SODO 2017 Mean Scale Responses (Range 0-100)		Seattle/West - South Lake Mean Scale Respons			
MCPP Perception	56.5	MCPP Perception	57.6		
MCPP Knowledge	38.0	MCPP Knowledge	38.2		
Police Legitimacy	67.1	Police Legitimacy	55.9		
Social Cohesion	34.9	Social Cohesion	40.0		
Informal Social Control	42.1	Informal Social Control	41.3		
Social Disorganization	58.1	Social Disorganization	37.7		
Fear of Crime - Day	51.0	Fear of Crime (Day)	35.1		
Fear of Crime - Night	66.8	Fear of Crime (Night)	41.9		
Fear of Crime - All	58.9	Fear of Crime	38.6		
0 10 2	20 30 40 50 60 70 80	0 10 20	30 40 50 60 70		

MCPP Concerns & Strategies										
Precinct		МСРР	MCPP Cod		Concern		cern Code			
North	▼ Ballard North		(AII)	▼ (All		▼ (AII)	·			
	1.) Select a Nei	ghborhood		.) Select a Cor	ncern to see Strate	gies				
Precinct North	SELECT BELOW Ballard North		SELE	CT BELOW						
Notell	Dallard North		Bur							
			Car							
Car Prowls										
	Drug Sales/Open Air Drug Market									
	Drug Use in Public/in Parks									
		Traffic Safety								
3.) Log your Si	trategy #STRATEGY	+ STRATEGY COD	DE For example: #	Strategy CP0:	1 OR #Strategy H\	/01 HV02				
МСРР	Strategy Code		Strateg	у		Concern				
							^			
	BU03	Burglary arrests – assist	take suspect statem	ents and contact f	follow-up units to	Burglaries	i			
	BU04	Directed patrol for community engage	r increased police visi ement	bility to deter crir	πe and encourage	Burglaries	(j)			
	BU05		ucations campaigns s Is prevention flyers	ıch as leafleting i	n parking garages	Burglaries	(i)			
		(West Precinct) H	ave City Light conduc	t a lighting review	v of Cascade		-			

This is an example of how officers can use the MCPP Dashboard to review the Public Safety Survey top concerns for a neighborhood and then identify the strategies they can choose to use to address the concern.



This is a view of the public dashboard that allows community members to review the top concerns of their neighborhood and then see how often officers are using specific strategies to address those concerns.