# SEATTLE POLICE DEPARTMENT MEMORANDUM

TO: Chief Kathleen O'Toole DATE: September 6, 2017

Chief of Police- via Chain of Command

FROM: Detective Elizabeth Wareing

Coordinator, Bias Crimes Unit

SUBJECT: Bias Crimes and Bias Incidents Synopsis - (1st Half 2017 dates 01/01/17-06/30/17)

#### Overview

During the first half of 2017, **178** criminal and non-criminal bias based incidents were reported to the Seattle Police Department. This compares to **128** bias based incidents reported in the first half of 2016. This reflects a 39% increase of bias based incidents, city-wide.

Malicious harassment cases increased by 22%, the category of crimes with bias elements rose 64%, and non-criminal bias incidents rose 33%, respectively from the same period of time in 2016.

Reported **anti-LGBTQ** malicious harassment cases numbered 19 during the first half of 2016, and increased to 25 during the first half of 2017.

Reported **anti-Black** malicious harassment cases numbered 16 during the first half of 2016, and decreased to 12 during the first half of 2017. Reported anti-Black crimes with bias elements increased from 6 reported incidents during the first half of 2016 to 23 during the first half of 2017.

The majority of reported incidents occurred during **second watch hours**, followed by **third** and **first watches**.

**West Precinct** had the most incidents, accounting for 31% of the total number city wide, followed by **North Precinct** at 30% and **East Precinct** at 21%. **South Precinct** reported 11% of the incidents, followed by **Southwest Precinct** at 7%.

Form 1.11 Rev. 2/07 Page 1 of 11

Subject: Bias Crimes and Bias Incidents Synopsis - (1st Half 2017 dates 01/01/17-06/30/17)

# **Incidents**

- ✓ 61 were determined to be Malicious Harassment
- ✓ 69 of the incidents were determined to be crimes with bias elements
- ✓ 48 of the incidents were determined to be non-criminal bias incidents

## <u>Arrests</u>

- ✓ 18 total cases resulted in an arrest in 61 Malicious Harassment crimes:
  - o 12 were arrested and/or charged with a felony crime
  - o 6 were arrested and/or charged with a misdemeanor offense
  - o 2 cases were cleared exceptional- the victim did not want to press charges
  - 28 cases were inactivated or administratively cleared due to solvability or other factors
  - o 13 cases remain open and under investigation
- 33 total cases resulted in an arrest out of 69 crimes with bias elements
  - 9 were arrested and/or charged with a felony crime
  - o 24 were arrested and/or charged with a misdemeanor offense
  - 36 cases were inactivated or administratively cleared due to solvability or other factors

Form 1.11 Rev. 2/07 Page 2 of 11

Subject: Bias Crimes and Bias Incidents Synopsis - (1st Half 2017 dates 01/01/17-06/30/17)

# **Bias Categories**

The bias events targeted eighteen total groups with the two most frequent groups, anti-black and anti-gay/lesbian accounting for 49% of the total bias based incidents.

Bias category	Malicious Harassment	Crimes with Bias Elements	Non-Criminal Bias Incidents
Black	12	22	11
Gay & Lesbian	19	17	7
Jewish	3	10	4
White	4	6	3
Transgender	5	3	4
Islamic	3	0	7
Race/Ethnicity/Ancestry	3	4	2
Hispanic	3	3	2
Multi-Racial Group	1	2	2
Arab	1	1	2
Asian/Pacific Islander	3	0	1
Homeless	3	0	0
Gender Non-Conforming	1	1	0
Political Ideology	1	0	1
Mormon	0	0	1
Female	0	1	0
Sikh	0	0	1
Other Christian	0	1	0
Totals	62	71	48

<sup>\*</sup>Three incidents included bias elements in more than one category. The total number of discrete incidents was 178. Categories in which no incidents were reported were not included in this table.

- The category of Anti-Black represents 25% of the total reported incidents.
- The category of Anti-Gay and Lesbian represents 24% percent of the incidents.
- ➤ **26.4**% of the criminal and non-criminal bias incidents occurred during 1<sup>st</sup> watch hours (0300-1159)
- ➤ 39.3% of the criminal and non-criminal bias incidents occurred during 2nd watch hours (1200-1959)
- ➤ 34.3% of the criminal and non-criminal bias incidents occurred during 3<sup>rd</sup> watch hours (2000-0259)

Form 1.11 Rev. 2/07 Page 3 of 11

Subject: Bias Crimes and Bias Incidents Synopsis - (1st Half 2017 dates 01/01/17-06/30/17)

# **West Precinct**

Sector	Beat	Malicious Harassment	Crime w/Bias Elements	Bias Incident
David	D1	1	0	1
	D2	2	1	1
	D3	0	1	2
King	K1	5	1	2
	K2	3	3	2
	К3	2	2	1
Mary	M1	0	2	2
	M2	1	5	1
	M3	3	4	0
Queen	Q1	0	2	0
	Q2	1	0	0
	Q3	2	2	0
Totals		20	23	12

• David Sector represents 12% of the total crimes and 33 % of the non-criminal bias incidents in the West Precinct.

Bias	<b>V</b> Date <b>V</b> Ti	m	Offense	<b>T</b>	Location	<b>Bea</b> ■	Category <u></u>
Gay/Lesbian	02/25/17 11	135	MALICIOUS HARASSMENT		2319 1 AV	D1	MALICIOUS HARASSMENT
Political Ideology	05/21/17 21	105	MALICIOUS HARASSMENT		2522 5 AV	D2	MALICIOUS HARASSMENT
Gay/Lesbian	05/24/17 16	534	ASSLT-NONAGG		420 BLANCHARD ST	D2	MALICIOUS HARASSMENT
Black	6/12/17 6	41	ASSLT-AGG-BODYFORCE		1924 9 AV	D2	CRIME WITH BIAS ELEMENTS
Gay/Lesbian	6/22/17 5	52	ROBBERY-STREET-WEAPON		1827 YALE AV	D3	CRIME WITH BIAS ELEMENTS
Sikh	03/07/17 9	30	MALICIOUS HARASSMENT		ELLIOTT AV / WALL ST	D1	BIAS INCIDENT
Gay/Lesbian	03/08/17 7	37	BIAS INCIDENT		1924 9 AV	D2	BIAS INCIDENT
Transgender	02/17/17 20	000	BIAS INCIDENT		1205 THOMAS ST	D3	BIAS INCIDENT
Gay/Lesbian	6/24/17 16	516	BIAS INCIDENT		1811 EASTLAKE AV	D3	BIAS INCIDENT

Form 1.11 Rev. 2/07 Page 4 of 11

Subject: Bias Crimes and Bias Incidents Synopsis - (1st Half 2017 dates 01/01/17-06/30/17)

King Sector 37% of the total crimes and 42% of the non-criminal bias incidents in the West Precinct.

Bias	Date	Tim	Offense	Location	Bea  ▼	Category <u></u>
Gay/Lesbian	01/11/17	2046	BIAS INCIDENT	4 AV S / S JACKSON ST	К3	MALICIOUS HARASSMENT
Black	02/25/17	410	ASSLT-AGG-WEAPON	400 S JACKSON ST	К3	MALICIOUS HARASSMENT
Gay/Lesbian	01/05/17	712	ASSLT-NONAGG	823 1 AV	K1	MALICIOUS HARASSMENT
Black	03/19/17	1200	ASSLT-NONAGG	822 1 AV	K1	MALICIOUS HARASSMENT
Black	4/5/17	921	THREATS-KILL	810 3 AV	K1	MALICIOUS HARASSMENT
Gay/Lesbian	4/23/17	540	THREATS-OTHER	3 AV / COLUMBIA ST	K1	MALICIOUS HARASSMENT
Black	05/11/17	1125	MALICIOUS HARASSMENT	700 5 AV	K1	MALICIOUS HARASSMENT
Other Race/Ethnicity/Ancestry	01/08/17	24	ASSLT-NONAGG	700 OCCIDENTAL AV S	K2	MALICIOUS HARASSMENT
Black/Other Race/Ethnicity/Ancestry	05/02/17	1617	MALICIOUS HARASSMENT	S WASHINGTON ST / 1 AV S	K2	MALICIOUS HARASSMENT
Gay/Lesbian	05/13/17	2150	ASSLT-NONAGG	210 ALASKAN WY S	K2	MALICIOUS HARASSMENT
White	03/01/17	1000	BIAS INCIDENT	1 AV / MARION ST	K1	CRIME WITH BIAS ELEMENTS
Black	03/12/17	2327	THREATS-KILL	400 S JACKSON	К3	CRIME WITH BIAS ELEMENTS
Hispanic	05/18/17	524	MALICIOUS HARASSMENT	1 AV S / S MAIN ST	K2	CRIME WITH BIAS ELEMENTS
White	05/19/17	2110	THREATS-KILL	106 1 AV S	K2	CRIME WITH BIAS ELEMENTS
Transgender	6/5/17	1819	DISTURBANCE-OTH	425 3 AV	K2	CRIME WITH BIAS ELEMENTS
Hispanic	05/26/17	2129	ASSLT-AGG-WEAPON	6 AV S / S KING ST	К3	CRIME WITH BIAS ELEMENTS
Gay/Lesbian	01/01/17	1650	ASSLT-NONAGG	107 CHERRY ST	K1	BIAS INCIDENT
Islamic	01/14/17	500	DISPUTE-OTH	1112 4 AV	K1	BIAS INCIDENT
Black	03/01/17	2000	BIAS INCIDENT	100 1 AV S	K2	BIAS INCIDENT
Hispanic	03/14/17	1017	HARASSMENT	OCCIDENTAL AV S / S WASHINGTON ST	K2	BIAS INCIDENT
Islamic	03/21/17	1200	BIAS INCIDENT	316 MAYNARD AV S	К3	BIAS INCIDENT

• Mary Sector represents 35% of the total crimes and 25% of the non-criminal bias incidents in the West Precinct.

Bias	<b>V</b> Date <b>V</b>	Tim≝	Offense	Location	Bea  ▼	Category <u></u>
White	01/23/17	1000	ASSLT-AGG-BODYFORCE	1524 3 AV	M3	MALICIOUS HARASSMENT
Gay/Lesbian	4/17/17	838	THREATS-OTHER	UNIVERSITY ST / 2 AV	M3	MALICIOUS HARASSMENT
Jewish	05/18/17	852	ASSLT-NONAGG	7 AV / UNION ST	M3	MALICIOUS HARASSMENT
White	01/06/17	1625	ASSLT-NONAGG	3 AV / PINE ST	M2	MALICIOUS HARASSMENT
Female, Black, Gay	01/12/17	1001	ASSLT-NONAGG	221 PIKE ST	M3	CRIME WITH BIAS ELEMENTS
Black	03/12/17	824	TRESPASS	222 PIKE ST	M3	CRIME WITH BIAS ELEMENTS
Black	02/07/17	2345	ASSLT-NONAGG	721 PINE ST	M2	CRIME WITH BIAS ELEMENTS
Gay/Lesbian	02/13/17	654	THREATS-OTHER	600 PINE ST	M2	CRIME WITH BIAS ELEMENTS
Gay/Lesbian	4/14/17	800	ROBBERY-BUSINESS-BODYFORCE	222 PIKE ST	M3	CRIME WITH BIAS ELEMENTS
Gender Non-Conforming	03/14/17	826	CRISIS	1401 2 AV	M1	CRIME WITH BIAS ELEMENTS
Black	03/20/17	1900	BURGLARY-SECURE PARKING-RES	801 PINE ST	M2	CRIME WITH BIAS ELEMENTS
Black	4/9/17	1733	THREATS-KILL	1301 2 AV	M1	CRIME WITH BIAS ELEMENTS
Black	05/20/17	40	ASSLT-NONAGG	7 AV / UNION ST	M3	CRIME WITH BIAS ELEMENTS
Other Race/Ethnicity/Ancestry	05/14/17	1608	THREATS-OTHER	1600 7 AV	M2	CRIME WITH BIAS ELEMENTS
White	05/31/17	507	THREATS-KILL	1400 BLOCK 7 AV	M2	CRIME WITH BIAS ELEMENTS
Black	05/26/17	1007	DISTURBANCE-OTH	5 AV / STEWART ST	M2	BIAS INCIDENT
Gay/Lesbian	01/12/17	1305	DISTURBANCE-OTH	1902 2 AV	M1	BIAS INCIDENT
Black	6/16/17	901	DISTURBANCE-OTH	1221 1 AV	M1	BIAS INCIDENT

• Queen Sector represents 16% of the total crimes and 0% of the non-criminal bias incidents in the West Precinct.

Bias	<b>▼</b> Date <b>▼</b>	Tim	Offense	Location	Bea	Category <u></u>
Jewish	02/12/17	100	PROPERTY DAMAGE-RESIDENTIAL	514 W SMITH ST	Q2	MALICIOUS HARASSMENT
Other Race/Ethnicity/Ancestry	03/17/17	1829	PROPERTY DAMAGE-NON RESIDENTIA	QUEEN ANNE AV N / W MERCER ST	Q3	MALICIOUS HARASSMENT
Transgender	05/28/17	2304	ASSLT-NONAGG	400 BROAD ST	Q3	MALICIOUS HARASSMENT
Gay/Lesbian	4/5/17	1827	ASSLT-NONAGG	508 DENNY WY	Q3	CRIME WITH BIAS ELEMENTS
Gay/Lesbian	6/14/17	1830	MALICIOUS HARASSMENT	2260 W COMMODORE WY	Q1	CRIME WITH BIAS ELEMENTS
Black	6/19/17	620	ASSLT-NONAGG	3234 17 AV W	Q1	CRIME WITH BIAS ELEMENTS
White	6/23/17	203	HOMICIDE	500 QUEEN ANNE AV N	Q3	CRIME WITH BIAS ELEMENTS

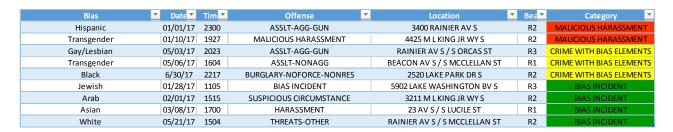
Form 1.11 Rev. 2/07 Page 5 of 11

Subject: Bias Crimes and Bias Incidents Synopsis - (1st Half 2017 dates 01/01/17-06/30/17)

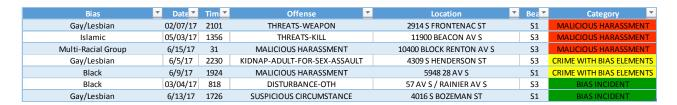
#### **South Precinct**

Sector	Beat	Malicious Harassment				
Robert	R1	0	1	1		
	R2	2	1	2		
	R3	0	1	1		
Sam	S1	1	1	1		
	S2	0	0	0		
	S3	2	1	1		
Ocean	01	0	1	0		
	<b>O2</b>	0	2	0		
	03	0	0	0		
Totals		5	8	6		

• Robert Sector represents 39% of the total crimes and 67% non-criminal bias incidents in the South Precinct.



• Sam Sector represents 39% of the crimes and 33% of the non-criminal bias incidents in the South Precinct.



• Ocean Sector represents 23% of the total crimes and 0% of the non-criminal bias incidents in the South Precinct.

Bias	<b>▼</b> Date <b>▼</b>	Tim 🔼	Offense	Location	▼ Bea ▼	Category
Black	03/19/17	1408	ASSLT-AGG-WEAPON	1702 4 AV S	01	CRIME WITH BIAS ELEMENTS
Black	4/10/17	31	ASSLT-NONAGG	5216 4 AV S	02	CRIME WITH BIAS ELEMENTS
Gay/Lesbian	4/30/17	509	MALICIOUS HARASSMENT	4660 OHIO AV S	02	CRIME WITH BIAS ELEMENTS

Form 1.11 Rev. 2/07 Page 6 of 11

From: Detective Elizabeth Wareing Subject: Bias Crimes and Bias Incidents Synopsis - (1st Half 2017 dates 01/01/17-06/30/17)

**East Precinct** 

Sector	Beat	Malicious Harassment	Crime w/Bias Elements	Bias Incident
Edward	<b>E1</b>	2	0	1
	<b>E2</b>	6	6	1
	E3	4	2	0
Charlie	C1	0	0	3
	<b>C2</b>	0	0	1
	C3	2	2	1
George	G1	1	0	2
	G2	1	1	1
	G3	1	0	0
Totals		17	11	10

Edward Sector represents 71% of the total crimes and 20% of the non-criminal bias incidents in the East Precinct.

Bias	<b>▼</b> Date <b>▼</b>	Tim	Offense	<b>T</b>	Location	<b>T</b>	Bea  ▼	Category
Gay/Lesbian	01/01/17	159	THREATS-KILL		914 JAMES ST		E3	MALICIOUS HARASSMENT
Islamic	02/05/17	37	ASSLT-NONAGG		E OLIVE WY / BROADWAY E		E1	MALICIOUS HARASSMENT
Gay/Lesbian	02/18/17	142	THREATS-KILL		MARION ST / 9 AV		E3	MALICIOUS HARASSMENT
Black	02/21/17	1858	MALICIOUS HARASSMENT		914 JAMES ST		E3	MALICIOUS HARASSMENT
Gender Non-Conforming	03/22/17	1234	MALICIOUS HARASSMENT		115 BROADWAY E		E1	MALICIOUS HARASSMENT
Black	4/3/17	2130	ASSLT-AGG-BODYFORCE		1400 MADISON ST		E3	MALICIOUS HARASSMENT
Asian	02/13/17	1900	BURGLARY-FORCE-NONRES		819 E DENNY WY		E2	MALICIOUS HARASSMENT
Gay/Lesbian	03/12/17	320	ASSLT-NONAGG		950 E MADISON ST		E2	MALICIOUS HARASSMENT
Transgender	4/2/17	2313	ASSLT-NONAGG		BROADWAY / E PIKE ST		E2	MALICIOUS HARASSMENT
Gay/Lesbian	05/28/17	1145	ASSLT-NONAGG		1806 12 AV		E2	MALICIOUS HARASSMENT
Islamic	6/13/17	944	ASSLT-NONAGG		1701 BROADWAY		E2	MALICIOUS HARASSMENT
Gay/Lesbian	6/15/17	51	THREATS-OTHER		719 E PIKE ST		E2	MALICIOUS HARASSMENT
Gay/Lesbian	01/01/17	1318	ASSLT-NONAGG		824 E PIKE ST		E2	CRIME WITH BIAS ELEMENTS
Gay/Lesbian	03/12/17	132	ASSLT-NONAGG		922 E PIKE ST		E2	CRIME WITH BIAS ELEMENTS
White	03/17/17	2352	THREATS-KILL		1401 BROADWAY		E2	CRIME WITH BIAS ELEMENTS
Gay	05/07/17	2251	HARASSMENT		1518 11 AV		E2	CRIME WITH BIAS ELEMENTS
Gay/Lesbian	6/4/17	230	ROBBERY-STREET-BODYFORCE		1500 BROADWAY		E2	CRIME WITH BIAS ELEMENTS
Other Christian	6/24/17	2105	ASSAULT		1100 BLOCK E PINE ST		E2	CRIME WITH BIAS ELEMENTS
Hispanic	4/8/17	2229	THREATS-OTHER		1024 MADISON ST		E3	CRIME WITH BIAS ELEMENTS
Black	6/26/17	1929	ASSLT-AGG-WEAPON		1431 MINOR AV		E3	CRIME WITH BIAS ELEMENTS
Multi-Racial Group	02/01/17	1045	BIAS INCIDENT		832 11 AV		E2	BIAS INCIDENT
Islamic	02/23/17	944	TRESPASS		401 BROADWAY E		E1	BIAS INCIDENT

Page 7 of 11 Form 1.11 Rev. 2/07

Subject: Bias Crimes and Bias Incidents Synopsis - (1st Half 2017 dates 01/01/17-06/30/17)

• Charlie Sector represents 14 % of the total crimes and 50% of the non-criminal bias incidents in the East Precinct.

Bias	<b>V</b> Date <b>V</b>	Tim  ▼	Offense		Location	¥	Bea ▼	Category	7
Jewish	03/09/17	2100	PROPERTY DAMAGE - GRAFFITI	1	1441 16 AV		C3	MALICIOUS HARASSM	ENT
White	6/16/17	2130	ASSLT-NONAGG	E UN	IION ST / 23 AV		C3	MALICIOUS HARASSM	ENT
Black	01/14/17	1315	HARASSMENT	2201	E MADISON ST		C3	CRIME WITH BIAS ELEM	ENTS
Other Race/Ethnicity/Ancestry	4/15/17	2115	THREATS-KILL	1	1106 23 AV		C3	CRIME WITH BIAS ELEM	ENTS
White	01/05/17	1807	BIAS INCIDENT	5	525 14 AV E		C1	BIAS INCIDENT	
Black	6/7/17	1619	HARASSMENT	1	1602 18 AV		C3	BIAS INCIDENT	
Transgender	4/12/17	1800	MALICIOUS HARASSMENT	5	525 14 AV E		C1	BIAS INCIDENT	
Other Race/Ethnicity/Ancestry	4/19/17	2257	DISTURBANCE-OTH	1700	E MADISON ST		C2	BIAS INCIDENT	
Other Race/Ethnicity/Ancestry	6/1/17	2130	THREATS-OTHER	1516 E	REPUBLICAN ST		C1	BIAS INCIDENT	

• George Sector represents 14% of the total crimes and 30% of the non-criminal bias incidents in the East Precinct.

Bias	<b>✓</b> Date <b>✓</b> Ti	m 🔼	Offense	Location	▼ Bea ▼	Category <u></u>
Gay/Lesbian	4/7/17 20	)15	PROPERTY DAMAGE - GRAFFITI	1640 S DEARBORN ST	G3	MALICIOUS HARASSMENT
Gay	05/07/17 17	715	THREATS-OTHER	800 JEFFERSON ST	G1	MALICIOUS HARASSMENT
Gay/Lesbian	05/31/17 9	00	PROPERTY DAMAGE-NON RESIDENTIA	129 16 AV	G2	MALICIOUS HARASSMENT
Black	03/04/17 1	45	ASSLT-NONAGG	1800 S JACKSON ST	G2	CRIME WITH BIAS ELEMENTS
Gay/Lesbian	01/12/17 17	756	DISTURBANCE-FAMILY	1020 S WASHINGTON ST	G1	BIAS INCIDENT
Jewish	03/08/17 11	152	SUSPICIOUS CIRCUMSTANCE	400 23 AV	G2	BIAS INCIDENT
Lesbian	05/15/17 20	)55	BIAS INCIDENT	325 9 AV	G1	BIAS INCIDENT

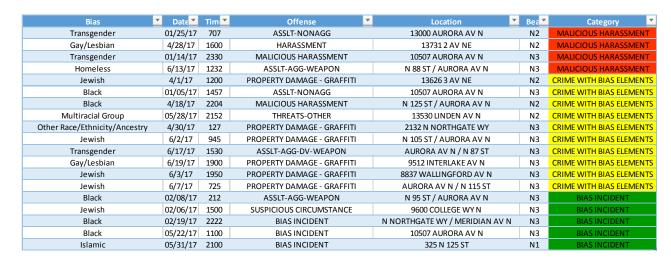
Form 1.11 Rev. 2/07 Page 8 of 11

Subject: Bias Crimes and Bias Incidents Synopsis - (1st Half 2017 dates 01/01/17-06/30/17)

### **North Precinct**

Sector Beat		Malicious	Crime w/Bias	Bias		
		Harassment	Elements	Incident		
Nora	N1	0	0	1		
	N2	2	3	0		
	N3	2	7	4		
Boy	B1	0	3	1		
	<b>B2</b>	0	0	0		
	В3	0	2	1		
Lincoln	L1	0	2	2		
	L2	4	2	0		
	L3	1	1	1		
Union	U1	0	1	1		
	U2	1	1	2		
	U3	1	0	0		
John	J1	2	3	0		
	J2	0	0	0		
	J3	1	0	2		
Totals		14	25	15		

• Nora Sector represents 36% of the total crimes and 33% of the non-criminal bias incidents in the North Precinct.



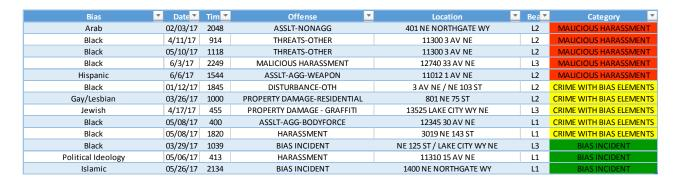
Form 1.11 Rev. 2/07 Page 9 of 11

Subject: Bias Crimes and Bias Incidents Synopsis - (1st Half 2017 dates 01/01/17-06/30/17)

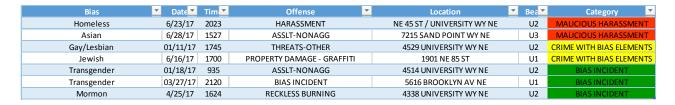
• Boy Sector represents 13% of the total crimes and 13% of the non-criminal bias incidents in the North Precinct.

Bias	☑ Date ☑	Tim 🔼	Offense	Ŧ	Location	Bea	Category
Jewish	02/25/17	0	PROPERTY DAMAGE - GRAFFITI		6000 28 AV W	B1	CRIME WITH BIAS ELEMENTS
Jewish	02/25/17	0	PROPERTY DAMAGE - GRAFFITI		2515 NW 65 ST	B1	CRIME WITH BIAS ELEMENTS
Jewish	02/22/17	835	PROPERTY DAMAGE - GRAFFITI		3729 WALLINGFORD AV N	В3	CRIME WITH BIAS ELEMENTS
Jewish	02/24/17	1800	PROPERTY DAMAGE - GRAFFITI		6110 28 AV NW	B1	CRIME WITH BIAS ELEMENTS
Black	03/22/17	1210	NARC-POSSESS-MARIJU		3600 BLOCK STONE WY N	В3	CRIME WITH BIAS ELEMENTS
Jewish	01/28/17	1800	PROPERTY DAMAGE - GRAFFITI		2428 NW MARKET ST	B1	BIAS INCIDENT
Black	03/01/17	800	BIAS INCIDENT		1341 N NORTHLAKE WY	В3	BIAS INCIDENT

• Lincoln Sector represents 26% of the total crimes and 20% of the non-criminal bias incidents in the North Precinct.



• Union Sector represents 10% of the total crimes and 20% of the non-criminal bias incidents in the North Precinct.



• John Sector represents 15% of the total crimes and 13.3% of the non-criminal bias incidents in the North Precinct.

Bias	<b>▼</b> Date <b>▼</b>	Tim≝	Offense	<b>T</b>	Location	<b>▼</b> Bea <b>▼</b>	Category <u></u>
Hispanic	03/14/17	2148	THREATS-WEAPON		344 N 103 ST	J1	MALICIOUS HARASSMENT
Asian	4/18/17	911	ASSLT-NONAGG		100 NW 85 ST	J1	MALICIOUS HARASSMENT
White	6/9/17	1937	ASSLT-NONAGG		7201 E GREEN LAKE DR N	J3	MALICIOUS HARASSMENT
Arab	02/05/17	550	ROBBERY-RESIDENCE-BODYFORCE		123 N 103 ST	J1	CRIME WITH BIAS ELEMENTS
Black	05/10/17	850	THREATS-OTHER		9751 EVANSTON AV N	J1	CRIME WITH BIAS ELEMENTS
Multi-Racial Group/Gay	6/6/17	1425	THREATS-OTHER		315 N 105 ST	J1	CRIME WITH BIAS ELEMENTS
Arab	05/07/17	1743	BIAS INCIDENT		7201 E GREEN LAKE DR N	J3	BIAS INCIDENT
Multi-Racial Group	6/14/17	1300	BIAS INCIDENT		6532 PHINNEY AV N	J3	BIAS INCIDENT

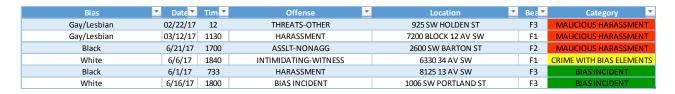
Form 1.11 Rev. 2/07 Page 10 of 11

Subject: Bias Crimes and Bias Incidents Synopsis - (1st Half 2017 dates 01/01/17-06/30/17)

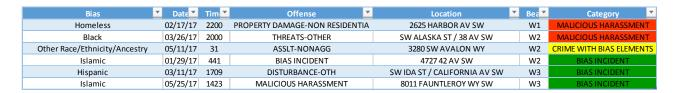
## **Southwest Precinct**

Sector	Beat	Malicious	Crime w/Bias	Bias
		Harassment	Elements	Incident
Frank	<b>F</b> 1	1	1	0
	F2	1	0	0
	F3	1	0	2
William	W1	1	0	0
	W2	1	1	1
	W3	0	0	2
Totals		5	2	5

• Frank Sector represents 57% of the total crimes and 40% of the bias incidents in the Southwest Precinct.



• William Sector **43**% of the total crimes and **60**% of the bias incidents in the Southwest Precinct.



Form 1.11 Rev. 2/07 Page 11 of 11