## SEATTLE EVICTIONS IN 2019

Data compiled by the Housing Justice Project

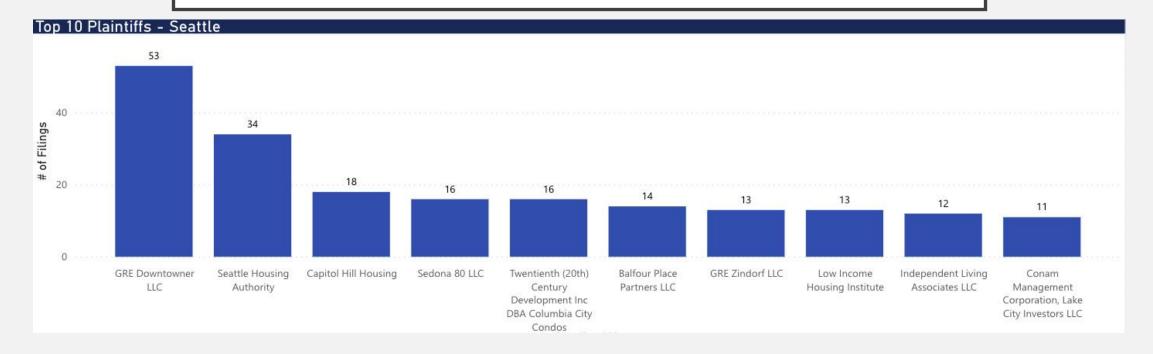
## **OVERVIEW**

Seattle Reasons for Eviction Filings	
Primary basis for eviction	# of Filings
Lease violation/ Behavior	93
Mutual termination	22
No cause termination/expiring lease	25
Nonpayment of rent and/or other charges	1027
Other	10
Post-foreclosure	8
Unauthorized occupant(s)	9
Total	1194

- 2019 1194 evictions filed
- 86% based on nonpayment of rent
- Black tenants overrepresented in fillings

2019 Filings	Seattle Pop
by Race	by Race
6.4%	15.6%
6.9%	8.9%
White 49%	59.9%
Black or	Black or
African	African
American	American
28%	8.3%
Other Race	Other Race
0.3%	0.3%

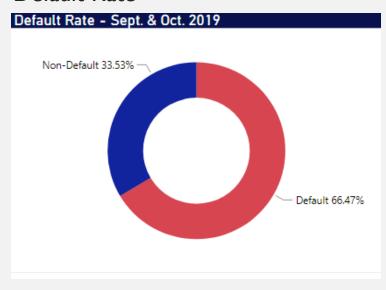
### TOP 10 PLAINTIFFS



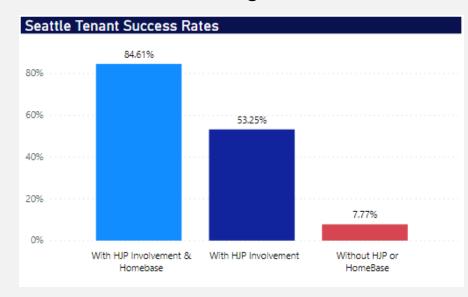
- 83.5 % of filings for non-payment of rent
- Goodman Real Estate total filings 74
- Thrive Communities Inc. total filings 29

# DEFAULT RATE AND SUCCESS RATE OF LEGAL ASSISTANCE

#### Default Rate



### Success Rate of Legal Assistance



- ~1200 filed evictions in Seattle each year
- **576 792** will default
- 307 422 of these households could avoid eviction with legal assistance
- With both legal and financial assistance, 487 670 households could avoid eviction